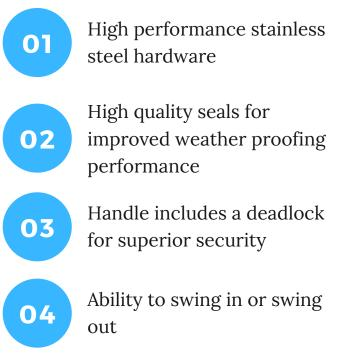


RESIDENTIAL HINGED DOOR





FEATURES





Single or double leaf available



Optional low profile sill for pedestrian and wheel chair access



80

Addon screen track to support flyscreen, safety or supascreens

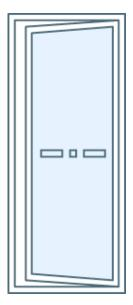
Tested to Australian standards

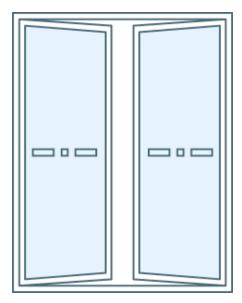
PERFORMANCE

Frame sizes	100mm
Max. door height	2450mm
Max. door width	2000mm
Max. panel width	1000mm
Max. panel weight	50kgs
Max. water rating	600pa
Max. wind rating	4000Pa ULS
Max. glass thickness	12.38mm
Max. acoustic rating	Rw33
Max. bushfire rating	BAL 40



STANDARD CONFIGURATIONS






HInged Right

Hinged Left

French Door







UPGRADE OPTIONS



FlameShield

If you are constructing in a bushfire-prone area, you are required to use bushfire rated building materials for construction.



Solar Comfort

It is a cost effective way to keep homes at a comfortable temperature all year round, acting as extra insulation from outside elements.



Sound Smart

Face a heavily trafficked road and you can't hear yourself think? The Sound Smart range will turn a busy thoroughfare into a blissful urban hum.



Double Glazing

It is designed to reduce the amount of warmth lost during winter and prevent unwanted heat gain during summer